

President's Message



Dear Member-owner,

The recessionary period from which America is still recovering largely reshaped our country's financial sector. Major banks and brokerage firms suffered the most, but much of the carnage was of their own making. And, unfortunately, many that survived required government bailouts at the expense of all taxpayers.

What about your Credit Union? We did what we always do – kept our focus on the financial interests of UECU's members – and thrived throughout this period.

Over the last four years, our members showed confidence in the Credit Union by increasing their deposits 89%. When they needed to borrow, members knew who to call and total loans grew by 37%. At year-end 2011, member deposits totaled \$844 million and assets \$989 million. Our capital cushion was 13% of total assets compared to 10% for our peer credit unions and much less for banks.

UECU's financial strength is important, because it assures we'll be here to help as your personal needs evolve. As a member of a cooperative organization, you literally own the Credit Union, so our primary objective is always to serve you and give back to the membership in every way we can. That always means you'll get higher savings returns, attractive loan rates and terms, and lower or no fees on services for which others charge more every year. In 2011, it also meant introduction of a new way to "give back" − our Member Loyalty Bonus™.

The Member Loyalty Bonus[™] represents another tangible way to reward our member-owners and it reinforces the "patronage" philosophy – the more a member uses the Credit Union, the greater his or her reward. At year-end, we paid our members a bonus of 5% of all interest earned throughout the year on deposit accounts and interest paid on most types of loans. Any member who originated a mortgage during the year received an additional \$100 bonus.



The 2011 Member Loyalty Bonus[™] totaled more than \$1.2 million. This was in addition to over \$12 million of interest paid on members' savings, millions more saved on loans and fees, and more than \$750,000 in rewards through UECU's VantagePoints[™] Network program. While other institutions may further retrench, we plan to continue the Member Loyalty Bonus[™] and our rewards programs in 2012.

We're constantly improving our financial products and services for you. In 2011, we began offering mutual funds to assist in reaching your long-term financial goals – whether that means your retirement or your children's education. Advantages Online $^{\text{TM}}$ home banking and the uecu.org website were enhanced and the convenience of E-Notifications $^{\text{TM}}$ was added. This "alert" system can be personally tailored for specific accounts, transaction types, and dollar thresholds, with notifications delivered via text message or email. VISA® account E-Statements were introduced and our mortgage program was expanded.

UECU consistently earns the highest possible ratings from BauerFinancial and IDC Financial Publishing, the major firms that analyze financial institutions. Recently, Weiss Ratings also began analyzing and rating credit unions (in addition to banks and insurance companies) and UECU has received its highest "A+" rating. Only 28 credit unions of more than 7,000 nationally (less than half of 1%) earned an "A+." We always receive a "clean" unqualified CPA opinion on our financial statements and our state and federal regulators rate your Credit Union a safe and sound institution. On top of our financial stability, members' deposits are insured by the National Credit Union Share Insurance Fund to at least \$250,000 per account.

These financial accolades demonstrate your Credit Union's strength and staying power, but we are perhaps most proud of being named one of the Best Places to Work in Pennsylvania for two consecutive years. A key component of our strategy is to attract and retain exceptional employees who are committed to our membership and our values. The praise our team regularly receives from members and the results of our satisfaction surveys suggest that we're succeeding. It is both a pleasure and an honor to work with this fine group of people.

As we celebrate another successful year, I also want to express my sincere thanks to UECU's volunteer leaders on our Board of Directors and committees, who guide and oversee the organization. And finally, thank you for being a UECU member. We do not take your loyalty for granted and will do everything possible to earn it each day. Please share the benefits of Credit Union membership by encouraging your co-workers and family to make UECU their financial partner too. We'll be here when you need us.

Best wishes,

Glen A. Yeager President/CEO

Comparative Balance Sheet (In Thousands)

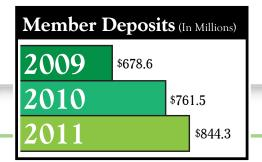
		December 31			
		2011			2010
ASSETS					
Loans to Members:					
Secured Vehicle	\$	42,632	;	\$	39,552
Other Personal		15,428			15,167
Real Estate Secured		153,136			150,697
Credit Card		21,394			19,727
Total Loans		232,589			225,144
Allowance for Losses		(1,934)			(1,908)
Net Loans		230,655			223,236
Investments:					
Overnight Investments		11,021			12,454
Mortgage-Backed					
Securities		688,719			625,640
Mutual Funds		14,975			14,762
Other Investments		7,138			9,222
Total Investments		721,853			662,078
Deposit - NCUSIF		7,759			7,207
Other Assets		29,014			32,528
Other Assets		23,014			32,320
					925,049
TOTAL ASSETS	\$	989,281	;	\$	323,043
TOTAL ASSETS LIABILITIES AND EQUITY	\$	989,281	,	\$	323,043
	•	989,281		•	
LIABILITIES AND EQUITY Member Deposits: Checking	\$ \$	24,105		\$	18,204
LIABILITIES AND EQUITY Member Deposits: Checking Money Market Savings	\$	24,105 496,725		•	18,204 427,817
LIABILITIES AND EQUITY Member Deposits: Checking	\$	24,105		•	18,204
LIABILITIES AND EQUITY Member Deposits: Checking Money Market Savings Share and Special Saving	\$	24,105 496,725		•	18,204 427,817
LIABILITIES AND EQUITY Member Deposits: Checking Money Market Savings Share and Special Saving Individual Retirement	\$	24,105 496,725 195,481 73,484 54,530		•	18,204 427,817 202,579 64,594 48,324
LIABILITIES AND EQUITY Member Deposits: Checking Money Market Savings Share and Special Saving Individual Retirement Accounts	\$	24,105 496,725 195,481 73,484		•	18,204 427,817 202,579 64,594
LIABILITIES AND EQUITY Member Deposits: Checking Money Market Savings Share and Special Saving Individual Retirement Accounts Certificates of Deposit	\$	24,105 496,725 195,481 73,484 54,530		•	18,204 427,817 202,579 64,594 48,324
LIABILITIES AND EQUITY Member Deposits: Checking Money Market Savings Share and Special Saving Individual Retirement Accounts Certificates of Deposit Total Member Deposits	\$	24,105 496,725 195,481 73,484 54,530		•	18,204 427,817 202,579 64,594 48,324
LIABILITIES AND EQUITY Member Deposits: Checking Money Market Savings Share and Special Saving Individual Retirement Accounts Certificates of Deposit Total Member Deposits Notes Payable and Other Liabilities Members' Equity	\$	24,105 496,725 195,481 73,484 54,530 844,324		•	18,204 427,817 202,579 64,594 48,324 761,518
LIABILITIES AND EQUITY Member Deposits: Checking Money Market Savings Share and Special Saving Individual Retirement Accounts Certificates of Deposit Total Member Deposits Notes Payable and Other Liabilities Members' Equity Unrealized Gain(Loss) on	\$	24,105 496,725 195,481 73,484 54,530 844,324		•	18,204 427,817 202,579 64,594 48,324 761,518
LIABILITIES AND EQUITY Member Deposits: Checking Money Market Savings Share and Special Saving Individual Retirement Accounts Certificates of Deposit Total Member Deposits Notes Payable and Other Liabilities Members' Equity Unrealized Gain(Loss) on Available-for-Sale	\$	24,105 496,725 195,481 73,484 54,530 844,324 10,051 126,532		•	18,204 427,817 202,579 64,594 48,324 761,518 31,172 118,497
LIABILITIES AND EQUITY Member Deposits: Checking Money Market Savings Share and Special Saving Individual Retirement Accounts Certificates of Deposit Total Member Deposits Notes Payable and Other Liabilities Members' Equity Unrealized Gain(Loss) on Available-for-Sale Securities, Net	\$	24,105 496,725 195,481 73,484 54,530 844,324		•	18,204 427,817 202,579 64,594 48,324 761,518
LIABILITIES AND EQUITY Member Deposits: Checking Money Market Savings Share and Special Saving Individual Retirement Accounts Certificates of Deposit Total Member Deposits Notes Payable and Other Liabilities Members' Equity Unrealized Gain(Loss) on Available-for-Sale Securities, Net Accumulated Other	\$	24,105 496,725 195,481 73,484 54,530 844,324 10,051 126,532		•	18,204 427,817 202,579 64,594 48,324 761,518 31,172 118,497
LIABILITIES AND EQUITY Member Deposits: Checking Money Market Savings Share and Special Saving Individual Retirement Accounts Certificates of Deposit Total Member Deposits Notes Payable and Other Liabilities Members' Equity Unrealized Gain(Loss) on Available-for-Sale Securities, Net	\$	24,105 496,725 195,481 73,484 54,530 844,324 10,051 126,532		•	18,204 427,817 202,579 64,594 48,324 761,518 31,172 118,497
LIABILITIES AND EQUITY Member Deposits: Checking Money Market Savings Share and Special Saving Individual Retirement Accounts Certificates of Deposit Total Member Deposits Notes Payable and Other Liabilities Members' Equity Unrealized Gain(Loss) on Available-for-Sale Securities, Net Accumulated Other	\$	24,105 496,725 195,481 73,484 54,530 844,324 10,051 126,532	,	•	18,204 427,817 202,579 64,594 48,324 761,518 31,172 118,497

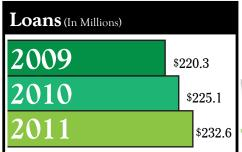
Comparative Statement of Income (In Thousands)

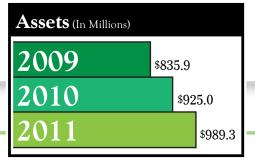
	Year Ended December 31			
	2011		2010	
INTEREST INCOME				
Interest on Loans	\$ 13,684	\$	13,836	
Interest on Investments	22,669		25,092	
Total Interest Income	36,353		38,929	
INTEREST EXPENSE				
Dividends Paid	12,380		13,479	
Member Loyalty Bonus™	1,224		-	
Borrowed Funds	792		1,255	
Total Interest Expense	14,396		14,734	
NET INTEREST				
INCOME	21,956		24,195	
Provision for Losses	601		1,173	
Net Interest Income				
After Provision				
for Losses	21,355		23,022	
Non-Interest Income	2,213		1,969	
Operating Expenses	12,347		11,109	
Non-Operating Income(Expense), Net	(3,071)		(3,453)	
·				
NET INCOME				
BEFORE TAXES	8,150		10,430	
Federal Income Taxes	115			
NET INCOME	\$ 8,035	\$	10,430	

Supervisory Committee Report

The Supervisory Committee assists the Board of Directors through oversight of the internal and external audit functions, to assure that UECU's financial position is fairly represented and the organization is operating within the guidelines and policies set forth by governing bodies. The Committee conducts quarterly audit procedures, oversees the activities of UECU's Internal Audit Department and engages an independent CPA firm for the annual "opinion" audit. For 2011, the Committee contracted with Reinsel Kuntz Lesher LLP, which has expressed an unqualified opinion on the Credit Union's financial statements. The annual regulatory examination was completed by the Pennsylvania Department of Banking and the National Credit Union Administration, and the results reinforced that UECU is well positioned financially, and remains a safe and sound financial institution.







2011 Annual Report

Board of Directors

- Richard R. Benson Chairperson
- Steven A. Schumacher Vice-Chairperson
- Glen A. Yeager Secretary/Treasurer
- Harry Balian
- Amy J. Fleischman
- Daniel M. Furlong
- Byron W. Hinson
- Alan R. Metzler

Supervisory Committee

- Natalie T. Brown Chairperson
- Kimberlie L. Bortz
- Craig W. Fink

Credit Committee

- Kenneth C. Coutumas Chairperson
- Michael A. Malone
- Joan M. Bausher

Senior Management

- Glen A. Yeager President/CEO
- Kenneth C. CoutumasSr. Vice President/Chief Operating Officer
- Patricia A. Zyma
 Sr. Vice President/
 Chief Financial Officer
- Walter A. Boquist, II
 Vice President Administration & Legal
 Counsel





In 2011, Utilities Employees Credit Union received the 5 Star Rating from BauerFinancial Inc, an independent firm that analyzes banks and credit unions.



In 2011, Utilities Employees Credit Union received the A+ Excellent Rating from Weiss Ratings, an independent firm that rates the financial strength of the nation's credit unions, banks and insurance companies.



In 2011, Utilities Employees Credit Union received the Superior Rating from IDC Financial Publishing, Inc, an independent firm that provides key performance measurement data for government-reporting financial institutions across the country.



to work in 2011